

17562.0480.0 REV2

Spare parts list series RinNova Cond Plus

Edition 03/2018



Spare parts list

1 REPLACEMENT PARTS CATALOGUE

This catalogue includes all the replacement parts required for the maintenance and service of boilers. This edition of the catalogue supersedes all previous editions.

2 MODELS AND SPECIFICATIONS

Boilers differ in basic characteristics:

2.1 Maximum useful heating power during operation as a building heat source

The models are available with different maximum useful heating power when used as a building heat source. Each of these models is identified by its own model number:

Models 20 (20kW), 30 (30kW)

2.2 Maximum useful domestic hot water power

The models are available with different maximum useful domestic hot water power when used as the heating of domestic hot water. Each of these models is identified by its own model number:

Models 25 (25kW), 35 (35kW)

2.3 Mixed-type operation/operation as a building heat source only

Mixed - type boilers are used to heat water for use in a building heating system, and can also heat hot water for domestic use. This type of boiler alternates between the two operating modes, with the "domestic hot water" function taking precedence over the "building heat source" function. These boilers are identified by the letter "M" in their model number or " \boldsymbol{V} " for models combined with to external storage tanks.

2.4 Fume exhaust method

These boilers are equipped with a fan which forces the fumes through an adequately-sized exhaust duct system; however, the combustion chamber is enclosed in a sealed chamber and is isolated from the installation area. boilers using this system are identified by the letter "S" in their model number, and do not use air from the installation area for combustion.

3 MODEL IDENTIFICATION CODE/SERIAL NUM-

Every boiler produced by carries its own model identification code/serial number.

It is important for the service centre to mention this number when contacting the factory (the number must be listed on guarantee claims and service reports; when making requests for technical information, etc.).

The following is a breakdown of the model identification code/serial number and its meaning (reading from left to right):

- The maximum useful heating power during operation as a building heat source.
- B) The maximum useful domestic hot water power during operation as the heating of omestic hot water.
- C) The type of boiler according to its functions
- The type of gas used by this boiler. The letter "N" is used for Natural gas; the letter "G" is used for liquefied petroleum gas (LPG).
- The first five numbers are the actual serial number.
- The last four numbers indicate the month (first two numbers) and the year of construction.

These numbers are used in this catalogue to distinguish between versions of the same model with different modifications.

C Type of boiler Serial number M260V.2025 SM N210560917

Maximum useful heating power

B Maximum useful d.h.w. power

Type of gas used by this

Month and vear of construction

4 REPLACEMENT PARTS CODE

Each currently available replacement part is uniquely identified by its own replacement parts code. The replacement parts code consists of a table code and a position code.

4.1 Table code

The table code is a sequence of letters and numbers which uniquely and clearly identify each table. The table code can be found on the upper right of each table (see 4.3).

A validity chart for the table is located at the bottom of the table. This chart lists the models covered by the table.

M260V.2025 SM	M260V.2025 SV	
M260V.3035 SM	M260V.3035 SV	

4.2 Position Code

The position code is a number which is used to identify a particular object on the table.

To make identification easier, position codes for kits have a different format from position codes for individual parts.

Position code for a kit Position code for an 515 125 (or assembly) individual part

A label can be found next to the position code. This label is used to provide additional information on the replacement part and makes identifica-

tion of the part easier:

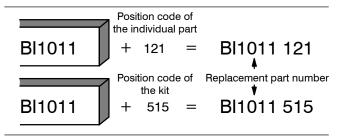
A - Type of gas					
515 _{G20}	125 g ₂₀	G20 = Natural gas			
515 _{G31}	125 G31	G31 = Propane (LPG)			
В –	Validity res	strictions			
515 (v)	125 _(V)	For models M260V.2025 SV and M260V.3035 SV, only			
515 (M)	125 _(M)	For modelsM260V.2025 SM and			

4.3 Composition of the replacement part code

Each replacement part code includes a table identification code and a position code. A position code is only listed for replacement parts which are currently available.

M260V.3035 SM, only

The replacement part code consists of the table code (which can be found on the upper right of the table) plus the position code (in two formats: individual part or kit).



The components of a kit are enclosed in a broken line. A kit may contain other complete kits, or portions of other kits.

In some tables, a replacement part may be identified with an arrow and a complete replacement part code (table code + position code). This means that the part is available, but must be ordered with the code listed. Also, any explanatory notes must be read before ordering.

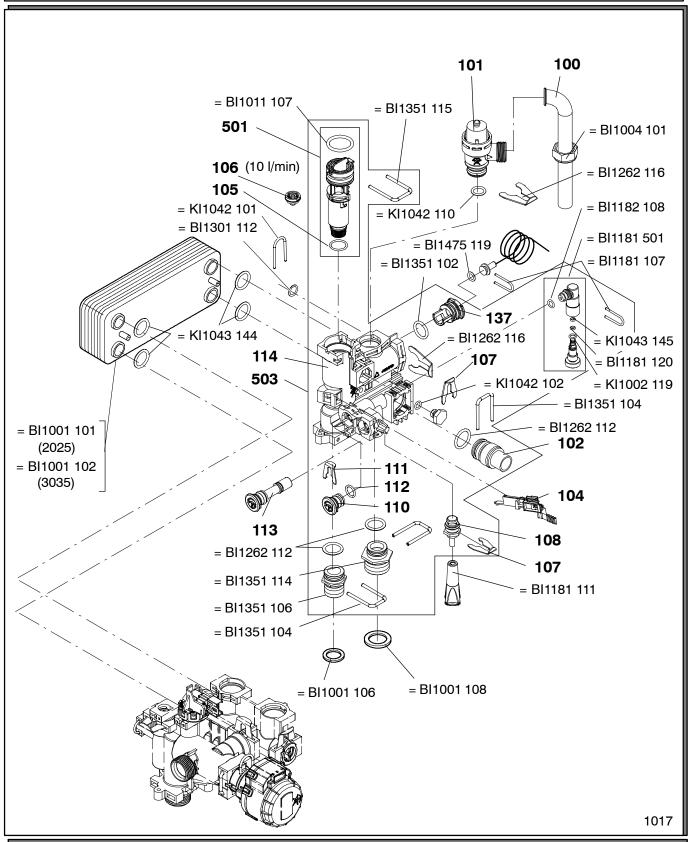
=BI1011 515 =BI1011 515 (2025) =BI1011 516 (3035)

4.4 Using the replacement parts code

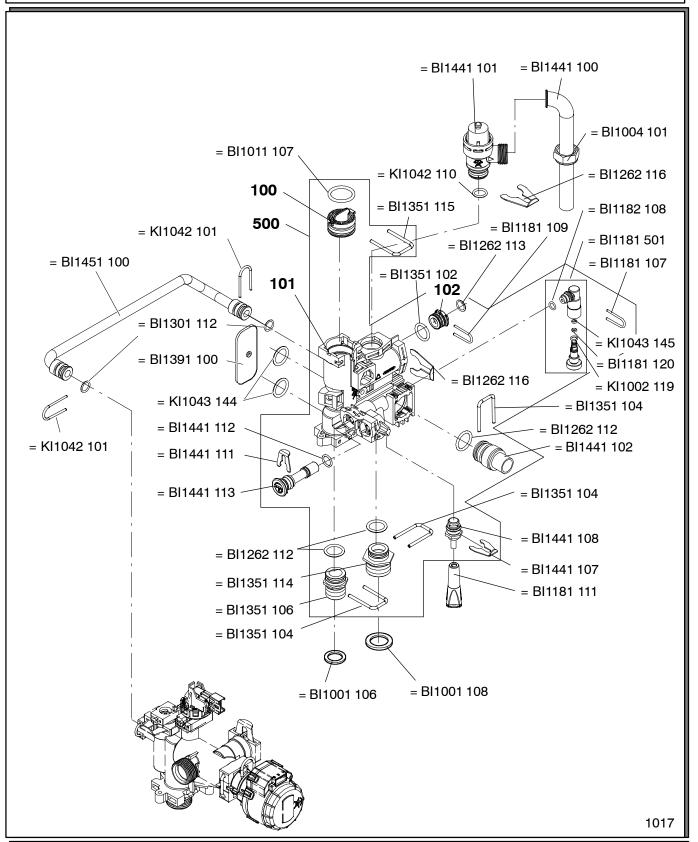
The replacement parts code must be included on all documents which are used in service reports, orders for replacement parts, guarantee claims, etc.

Spare parts list

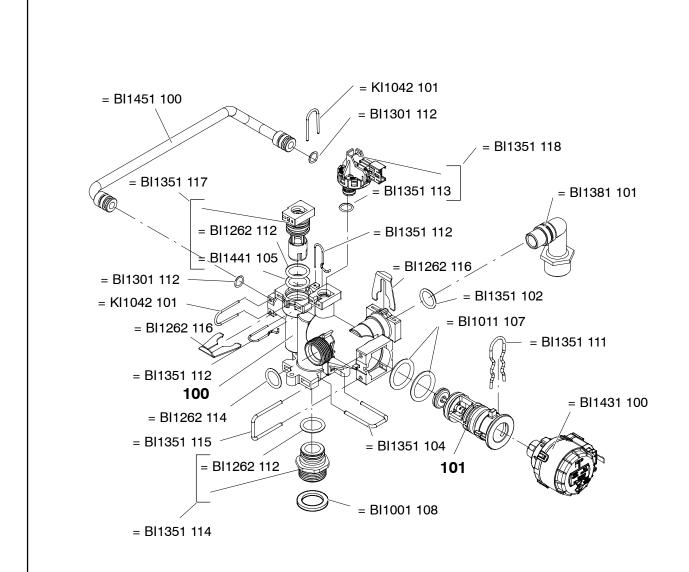
Table		Edition	N° of pages
BI1441 Part 1	Water group	1017	1
BI1461 Part 1	Water group	1017	1
BI1491 Part 1	Water group	1017	1
BI1501 Part 1	Water group	1017	1
BI1782 Part 2	Water group	1017	1
BI1563 Part 3	Gas group	0318	1
Bl2445 Part 5	Driving panel and electric parts	1017	1
Bl2515 Part 5	Driving panel and electric parts	1017	1
Bl2525 Part 5	Driving panel and electric parts	1017	1
BI1556 Part 6	External panels, fire chamber	1017	1
BI1913 Part 1	Spares	1017	1



M260V.2025 SM			
M260V.3035 SM			ADIACI
			A BIASI

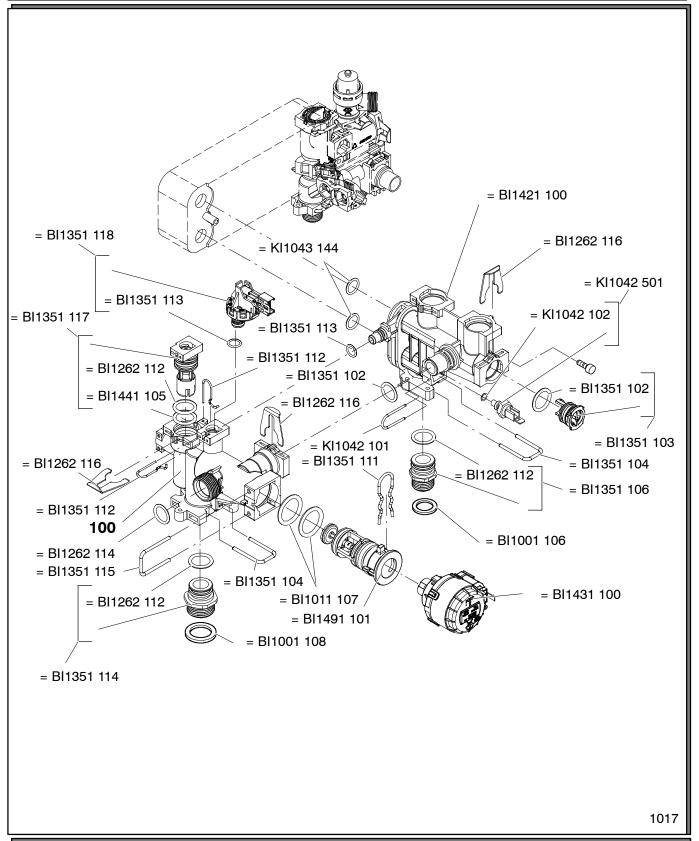


M260V.2025 SV			A BIASI
M260V.3035 SV			



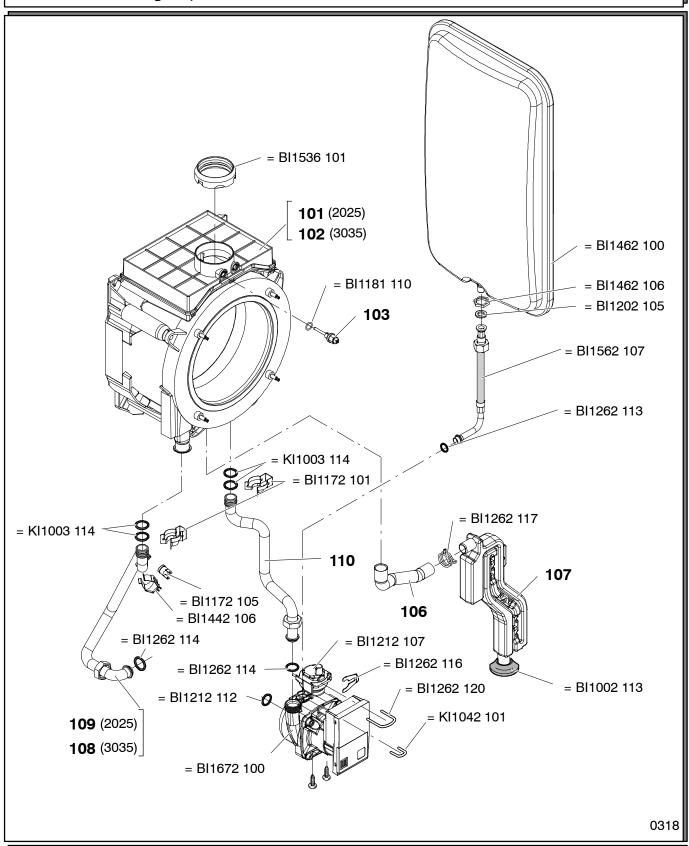
1017

M260V.2025 SV			A BIASI
M260V.3035 SV			

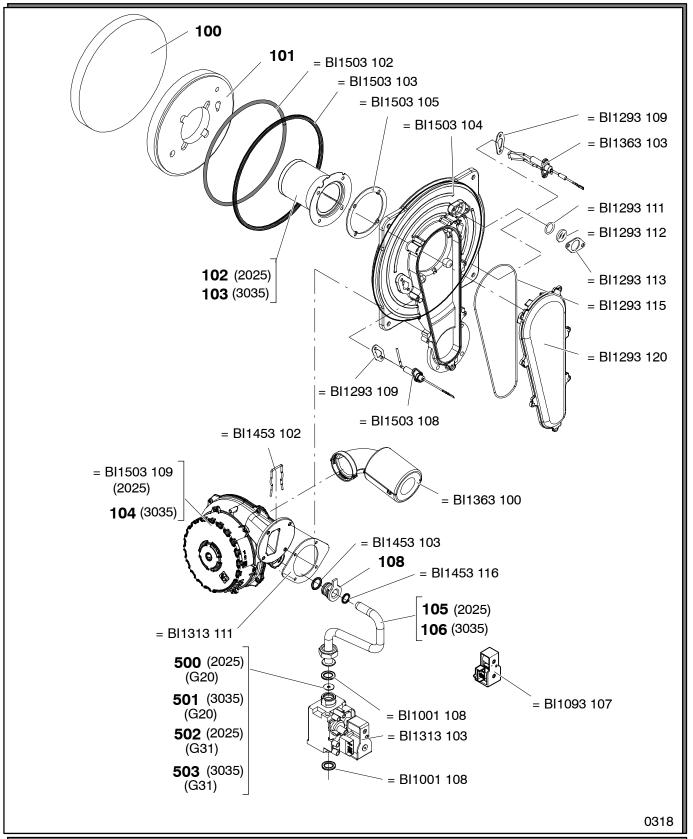


M260V.2025 SM			
M260V.3035 SM			ADIACI
			A BIASI

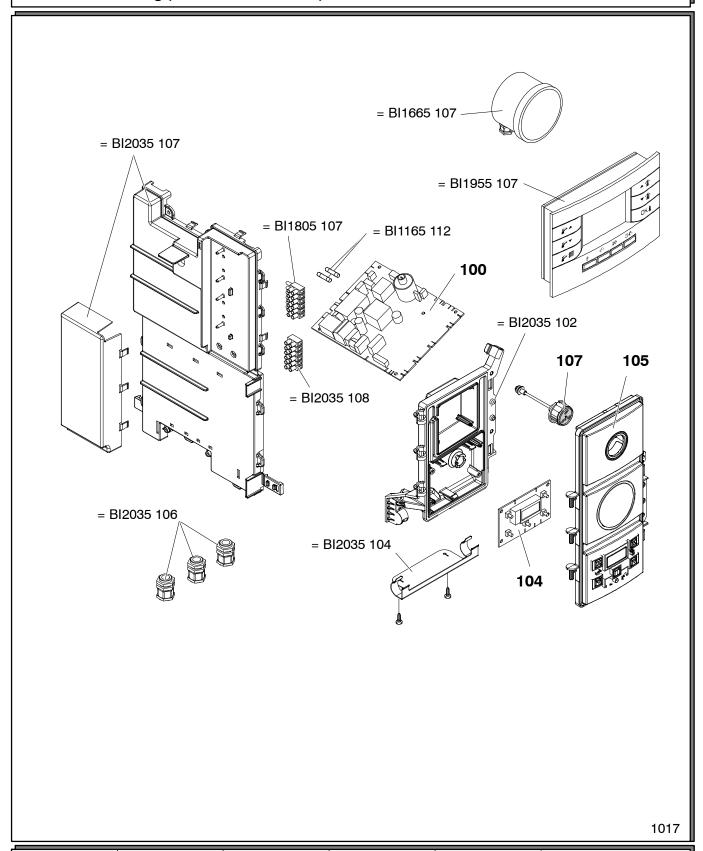
BI1782



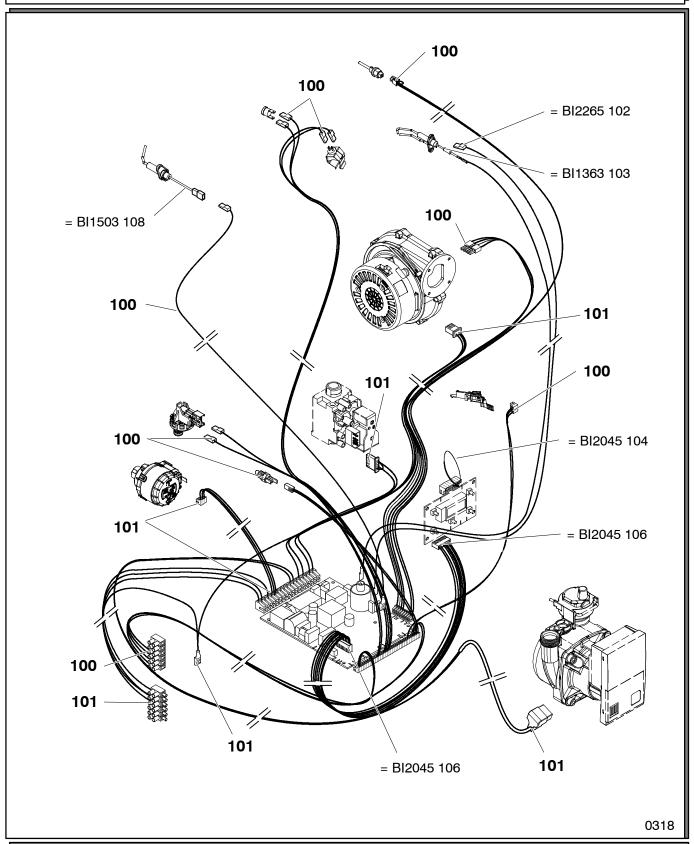
M260V.2025 SM			
M260V.3035 SM	M260V.2025 SV		ADIACI
	M260V.3035 SV		A BIASI



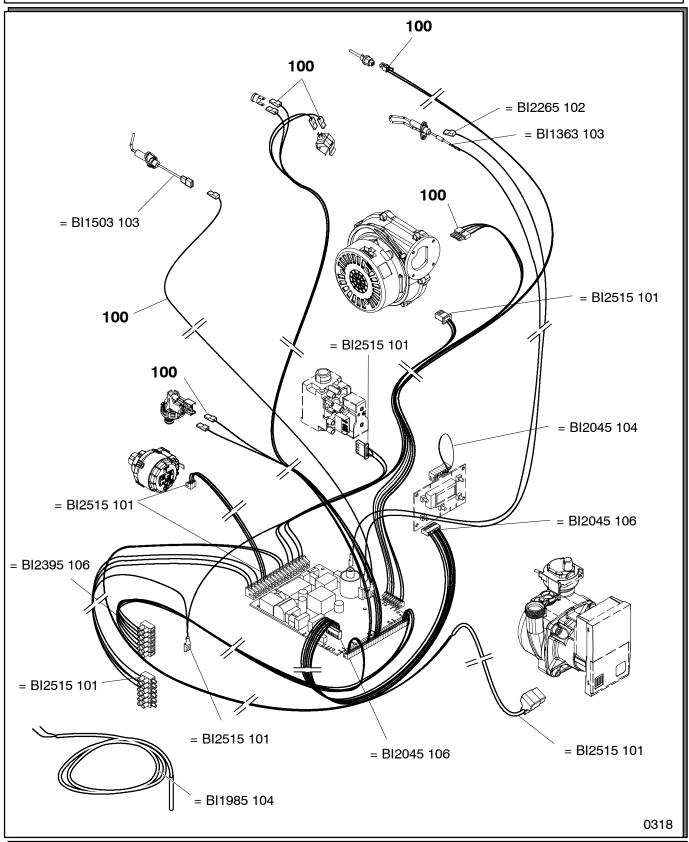
M260V.2025 SM				
M260V.3035 SM	M260V.2025 SV			A BIASI
	M260V.3035 SV			



M260V.2025 SM			
M260V.3035 SM	M260V.2025 SV		ADIACI
	M260V.3035 SV		BIASI

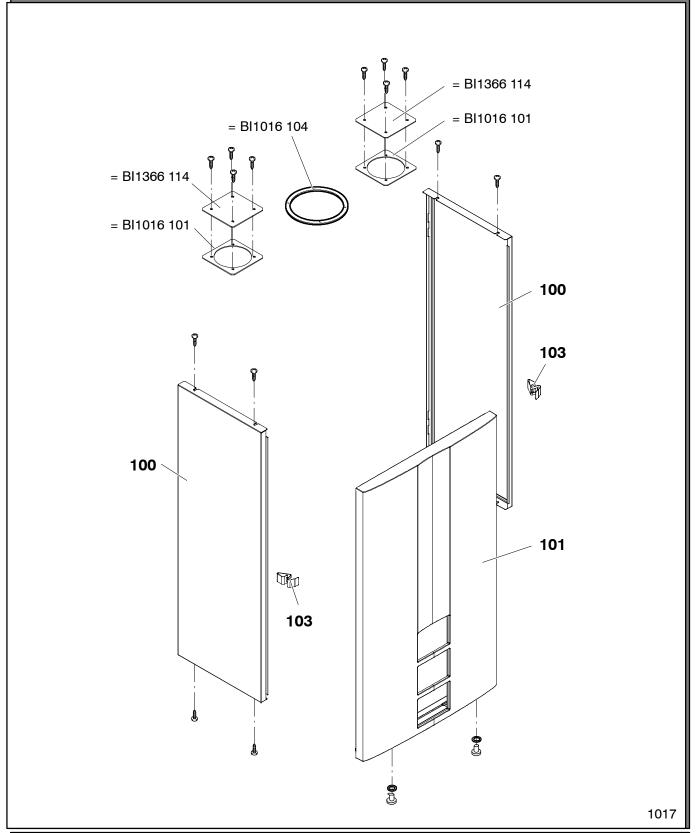


M260V.2025 SM			
M260V.3035 SM			
			A BIASI



M260V.2025 SV			△BIASI
M260V.3035 SV			

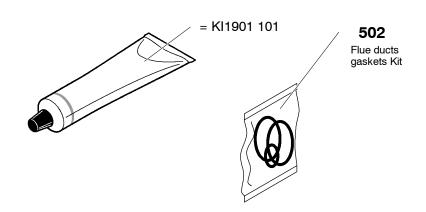
BI1556



M260V.2025 SM			
M260V.3035 SM	M260V.2025 SV		A DIACI
	M260V.3035 SV		A BIASI

Part 1 - Spares

BI1913



BI1911	800	O-ring packing set	
Part	Pos.	N.	T. Size
BI1001	115	10	12,42 x 1,78
KI1043	144	10	18,64 x 3,53
BI1001	503	10	
KI1043	114	10	17,04x3,53
KI1001	105	10	17,13x2,62
BI1475	119	10	7x2
BI1212	112	10	17,04x4,00

BI1901	802	Fla	t packing set
Part	Pos.	N.	T. Size
BI1001	107	10	P 1/4"
BI1001	109	10	P 3/8"
BI1202	105	10	P 3/8"
BI1001	106	10	P 1/2"
BI1001	108	10	P 3/4"
BI1001	105	10	P 1"

1017

M260V.2025 SM			
M260V.3035 SM	M260V.2025 SV		A DIACI
	M260V.3035 SV		A BIASI